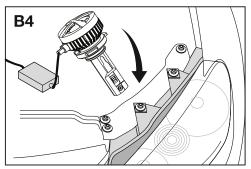
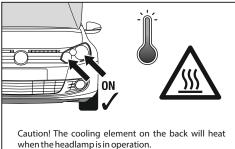
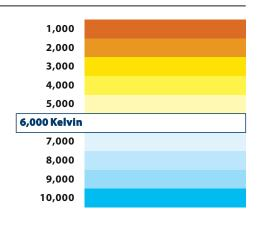
LED 12X PRO HP







Blaupunkt LED lamps are energy efficient and last longer



































Installation Tips and Suggested Guidelines:

- Please do not touch the open LED section of the lamp at any time.
- · While installing the LED lamps, please make sure that the reflector part of the headlight is wiped clean.
- · Post installation, it is recommended that user check alignment of the lamps as recommended by the vehicle manufacturer.

BPIN Private Limited

47, Atlanta Society, Nariman Point, Mumbai - 400 021. Maharashtra. India. Toll Free: 1800 209 6820 | info@blaupunktcar.in | Shop Online at www.blaupunktcar.in





VELOCITY POWER

12V LIGHTING - 6000K

LED 12X PRO HP

Suitable for Car Projector, Reflector & Fog Lamp

H1 / H4 / H7 / H8 / H11 / H16 / H19 / 9005 | 9012 / 9006





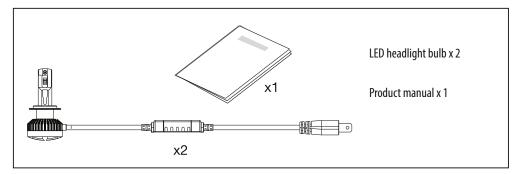


6500 Lumens /

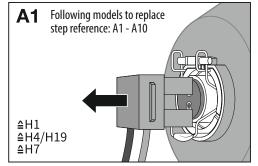
Superior Brightness Enjoy it.

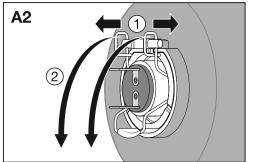
LED 12X PRO HP

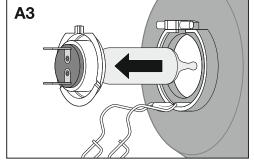
LED 12X PRO HP

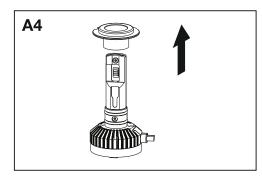


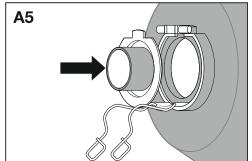


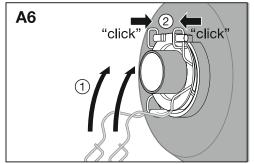


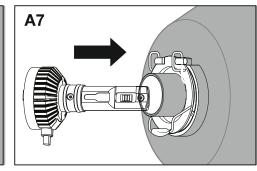


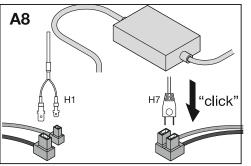


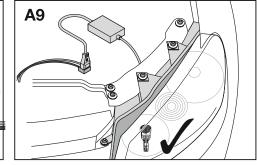


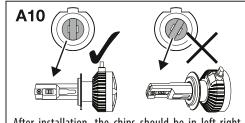












After installation, the chips should be in left-right symmetry, if the light scattered please rotate the light body to adjust.

